



### Speech

### Learning


#### Packet

PK to 1st Grade






## ANIMALS






My family likes animals.



My mom likes pink pigs.




My dad likes big dogs.



My sister likes furry rabbits.



My brother likes squirmy snakes.



#### I like Cute kittens.

Language and Literacy Thematic Unit: The Wind Blew

#### Language and Literacy Thematic Unit: The Wind Blew

#### Reading Comprehension Questions

- 1. What did the family like?
- 2. What color pigs did mom like?
- 3. Who liked squirmy snakes?
- 4. Where could the family go to see these animals?
- 5. What did the rabbit feel like?
- 6. Who liked big dogs?

#### Plurals

Write the plural form of the following words:

Singular	Plural
cat	
dog	
rabbit	
pig	

Pick two of the above words and illustrate the singular for and the plural form on the following pages.

# SINGULAR

## PLURAL

# SINGULAR

## PLURAL

#### Rhyming Words / Word Families

Write five words that rhyme with **HAT**:

1.	
2.	
3.	
4.	
5.	
Write fi	ive words that rhyme with <u>PET</u> :
1.	
2.	
3.	

4. \_\_\_\_\_

#### Articulation Activities: /p/ sound

- Highlight all the words in the story that contain the /p/ sound.
- Practice saying the following words 5 times each:

Pig

Pen

Pop

#### Articulation Activities: /b/ sound

- Highlight all the words in the story that contain the /b/ sound.
- Practice saying the following words 5 times each:

Big

Boat

Bear

#### Articulation Activities: /d/ sound

- Highlight all the words in the story that contain the /d/ sound.
- Practice saying the following words 5 times each:

Dinosaur

Dig

Bird

#### Articulation Activities: /t/ sound

- Highlight all the words in the story that contain the /t/ sound.
- Practice saying the following words 5 times each:

Turtle

Pet

Tank

#### Articulation Activities: /f/ sound

- Highlight all the words in the story that contain the /f/ sound.
- Practice saying the following words 5 times each:

Frog

Fish

Wolf

#### Articulation Activities: /v/ sound

- Highlight all the words in the story that contain the /v/ sound.
- Practice saying the following words 5 times each:

Cave

Vacation

Valley

#### Articulation Activities: /g/sound

- Highlight all the words in the story that contain the /g/ sound.
- Practice saying the following words 5 times each:

Dog

Go

Grapes

#### Articulation Activities: /k/ sound

- Highlight all the words in the story that contain the /k/ sound.
- Practice saying the following words 5 times each:

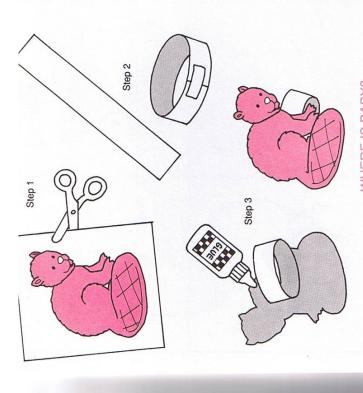
King

Book

Kite

#### Expansion Ideas

- > A Trip to the Zoo
  - o Write a story about the trip
  - o Keep a journal
  - o use the following story wheel
- > Check out Library Books on Animals
  - o Suggestions:
    - > The Big Red Bard (by: Margret Brown)
    - > The Rainbow Fish (by: Marcus Pfister)
    - > 1 met a Dinosaur (by: Jan Wahl)
  - o Complete my favorite pet story
  - o use the following story outline
- > Forrest Friends Finger Puppets
  - Create Forrest Friends finger puppets and make up a play about animals
  - O Directions follow



## WHERE IS BABY?

(sung to the tune of "Where Is Thumbkin?")

Where is baby bear? Where is baby bear? (mother bear) In the woods. In the woods. (baby) Where have you been playing? Here I am. Here I am. (baby bear) Where have you been playing?

Where is baby bird? Where is baby bird?...

Where is turtle? Where is turtle?...

Where is heaver? Where is heaver?


# FOREST PRIENDS FINGER PUPPET

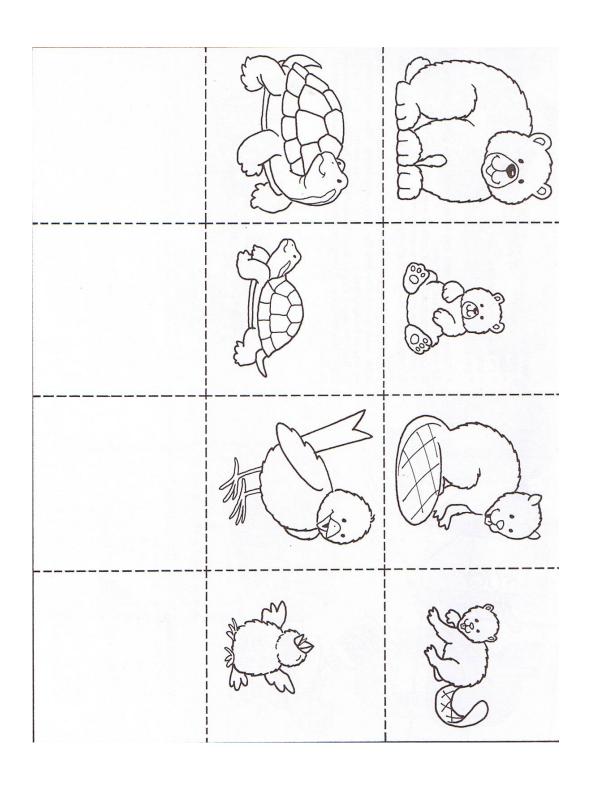
#### You need:

- crayons or markers
- · scissors
- 1" x 3" strips of construction paper
- tape
- 1. Reproduce the game cards once for each child. Have children color al out around the figures as shown.
  - 2. Give each child eight 1" x 3" strips of construction paper. Show childre
    - to form the strips into loops and tape closed.

      3. Have children glue one loop to the back of each figure to complete the
- puppet.


  4. Have each child place a mother animal on his or her left hand in the fo
  - order: index-bear, middle-bird, ring-turtle, pinky-beaver. Repeat for the animals on the right hand.
- Teach the class the song below. As each animal is called have childre their right or left hands out from behind their backs and wiggle the animal "speaks.







#### Story Wheel

Have children cut out the story wheel and glue it to tagboard. In the center, insert a brad, using it to attach a large paper-clip "pointer." Have children spin the pointer to tell about: characters, the setting, how they felt about the story, and their favorite part of the story.





#### Cut and Sort Pictures Into Plants and Animals




#### Cut and Sort Pictures Into Indoors and Outdoors



#### Cut and Sort Pictures

#### By /f/and/d/



#### Which One Is It?

Instructions: Circle the correct picture. Say your answers aloud.


1. <b>Who</b> fixes broken pipes?	artist	musician	plumber
2. <b>Who</b> tells or writes about the news?	firefighter	teacher	reporter
3. <b>Who</b> brings our food in a restaurant?	waiter	photographer	doctor
4. <b>Who</b> teaches children to read and write?	dentist	teacher	mechanic
5. <b>Who</b> plays an instrument?	musician	clown	farmer
Homework Partner	Date	Speech-Langua	ge Pathologist

Shorts - @2000 Super Duper® Publications • 1-800-277-8737 • Online! www.superduperinc.com


Homework Partner

- une 9 v 11

Instructions: Cut out the petals below. Answer the questions by pasting each picture on its matching question. Say your answers aloud.



Instructions: Read the questions below. Draw a line from each question to the correct answer. When you are done, use crayons to complete the color-by-number picture.



Where are clouds?

Where do you wear socks?

Where do you learn to read and write?

Where do clowns perform?

Where are seeds planted?

on your feet



in the soil



at school



in the sky



at the circus 3




Homework Partner

Date

Speech-Language Pathologist

Instructions: Answer the questions below. Then, find and circle the answers in the question scene.



Asswer Key: I. while camping. 2. If you're dirty, 3. to skateboard/bike, 4. while walking a dog, 5. If you get a cut, 6. If the wind blows

ı.	When	do	you	pitch	a	tent?
----	------	----	-----	-------	---	-------

4. When do you use a leash?

#### 2. When do you take a bath?

5. When do you need a bandage?

#### 3. When do you wear a safety helmet?

6. When does a kite fly?

Homework Partner

Date

Speech-Language Pathologist


€


T

₹

#### Make a Match!

Instructions: Draw a line from each question to the correct picture in the center. Then, say your answers aloud.





Oncie everything in the picture that does not belong. Color the picture.

Rnymes				
four words that rhyme with each word below.				
	cat		top	
Out of			d. Name something slow	
elry.			4 Name/something wet,	
600 D	feet		pie	
CN9			9. Namé semelhinà flat	
ZP	bow		tree	
1010			dtooms printersomething smooth	

